# THE GREEN ANTHEM

**Lyrics, Music, Arrangement, and Green Anthem curriculum**
**by Julie Lyonn Lieberman**
**JulieLyonn.com**

THE GREEN ANTHEM started out as a piece of music … an anthem for the planet. The project organically evolved into an interdisciplinary teaching curriculum designed to foster 21st century music education while simultaneously mobilizing America's youth with eco-friendly projects and concerts.

The free curriculum will provide you with support tools as you rehearse the choral version of THE GREEN ANTHEM. The materials include:

- a free 34-page Teacher's Manual complete with seven lesson plans and student handouts;
- mp3 audio examples that are coordinated with THE GREEN ANTHEM lesson plans;
- a sign-language video for the chorus from THE GREEN ANTHEM;
- a student kit, and
- a pre-designed, pre-written press release, concert program, and concert flyer template. Just plug in your details and print!

**Note:** *Your students can go to the website to get their student kit and to work on the sign language version of the song.*

In addition to this version of THE GREEN ANTHEM, there is also an intermediate/advanced choral version. Each score can be performed independently, and the two levels can also click together "in perfect harmony" for an inner-departmental performance.
There is also a two-level string orchestra version that interlocks with the two-level choral version. Ms. Lieberman designed this modular orientation to THE GREEN ANTHEM to stimulate inter-departmental interaction and encourage an all-school performance in tandem with green community-oriented projects.
For more information on the entire project, and to download your free materials, go to:

## GreenAnthem.org

In addition to including THE GREEN ANTHEM in **The World's Largest Concert**, ***MENC: The National Association for Music Education*** will coordinate THE GREEN ANTHEM lyric-writing and best melodic variation contest for students.

# THE GREEN ANTHEM

## Piano and Choral Score

Levels 1.5 - 3

See GreenAnthem.org for free materials, including lesson plans and mp3 files to support learning this song.

***Lyrics, Music, and Arrangement by Julie Lyonn Lieberman***

Optional:
You can chant measures 35 - 42 before or during the piano introduction




**X**
**DO NOT PHOTOCOPY!**
**X**

Julie Lyonn Music ©2009 ASCAP
All rights reserved.


f
with conviction
S
This is the pla - net Sa - cred and true This is the pla - net
A
This is the pla - net Sa - cred and true This is the pla - net
Pno.
mf
17
ca - lling you. The earth feeds all li - ving things Big or small on
ca - lling you. The earth feeds all li - ving things Big or small on
f
Surge with feeling
foot or wings This is the pla - net Sa - cred and true
foot or wings This is the pla - net Sa - cred and true

25

S: This is the pla - net ca - lling you, One na tion's a___ ctions

A: This is the pla - net ca - lling you, One na tion's a___ ctions

Pno.

S: a - ffects us all, E - very - one___ must heed this___ call,

A: a - ffects us all, E - very - one___ must heed this___ call,

Pno.

From your heart

S: We now pro - mise From this day, We will try___ to___ change our ways.

A: We now pro - mise From this day, We will try to change our ways.

Pno.

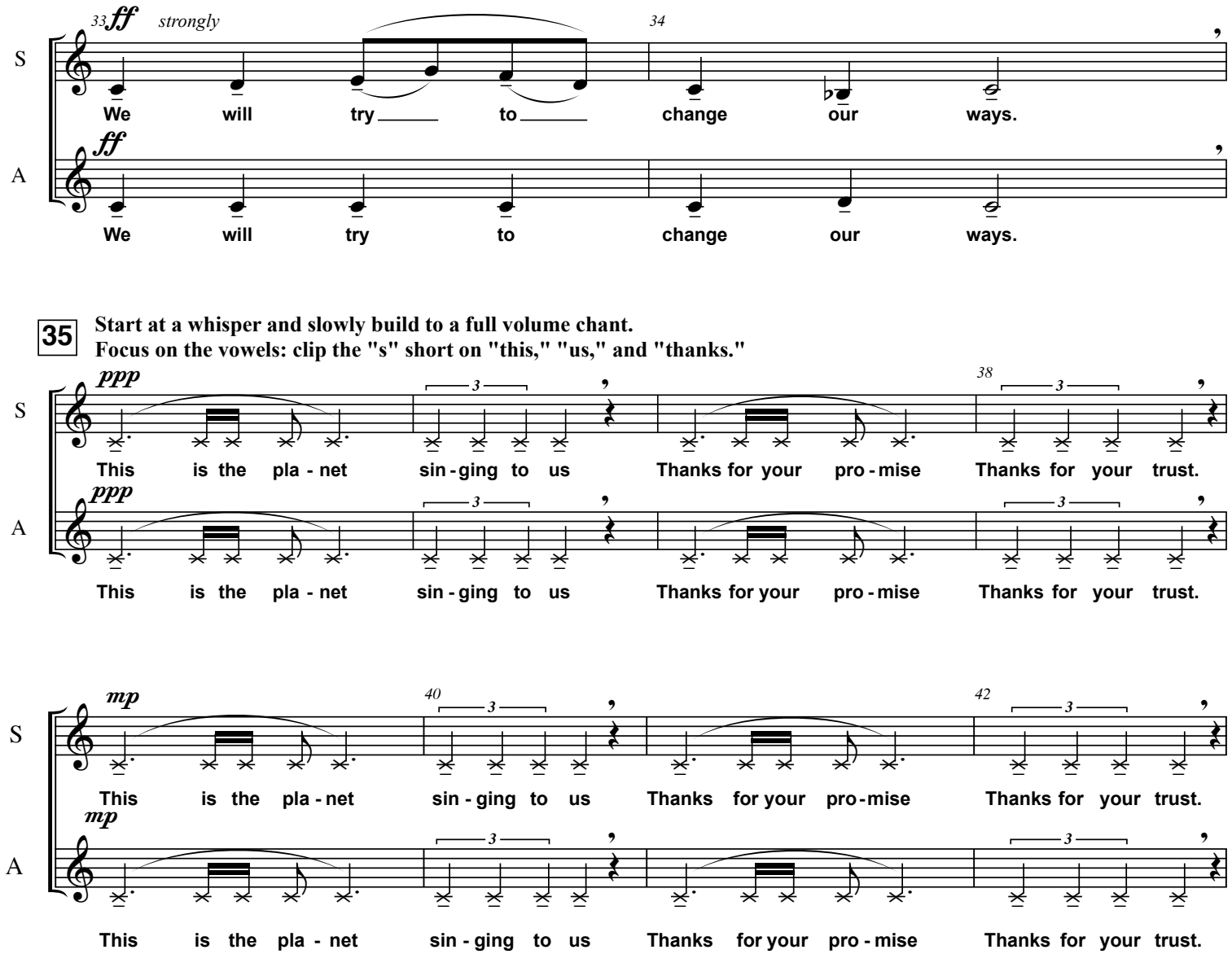
33
ff
strongly
34
S
We will try to change our ways.
A
ff
We will try to change our ways.
35
Start at a whisper and slowly build to a full volume chant.
Focus on the vowels: clip the "s" short on "this," "us," and "thanks."
ppp
38
This is the pla - net sin - ging to us Thanks for your pro - mise Thanks for your trust.
ppp
This is the pla - net sin - ging to us Thanks for your pro - mise Thanks for your trust.
mp
40
42
This is the pla - net sin - ging to us Thanks for your pro - mise Thanks for your trust.
mp
This is the pla - net sin - ging to us Thanks for your pro - mise Thanks for your trust.


S
This is the pla - net sin - ging to us Thanks for your pro - mise
A
This is the pla - net sin - ging to us Thanks for your pro - mise
Pno.
splash
splash
splash
47
S
Thanks for your trust. This is the pla - net Sa - cred and true
A
Thanks for your trust. This is the pla - net Sa - cred and true
Pno.
splash
S
This is the pla net ca - lling you Thanks for your
A
This is the pla - net ca - lling you Thanks for your
Pno.


52
53
54
55
56
2
3
4
S
A
Pno.
Thanks for your Thanks for your Thanks for your
Thanks for your Thanks for your Thanks for your
Thanks for your trust
Thanks for your trust